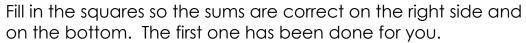
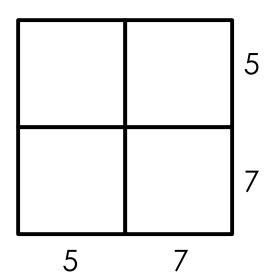
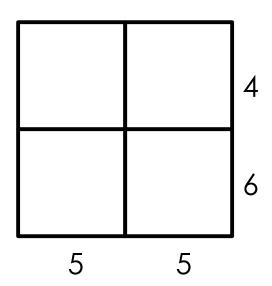
Addition Squares Level 1 - Puzzle Set 2





1	4	5
5	4	9
6	8	•





		6
		3
2	7	

SOLUTION

Addition Squares

Level 1 - Puzzle Set 2



Fill in the squares so the sums are correct on the right side and on the bottom. The first one has been done for you.

	-	_			
1	4	5	0	5	5
5	4	9	5	2	7
6	8		5	7	
3	1	4	2	4	6
2	4	6	0	3	3
5	5	-	2	7	-

Note: Occasionally, addition squares have more than one possible solution.